

The 2022 Digital Signage Benchmark Report for Banks and Credit Unions



The 8th annual report on the current and future state of visual communications in the banking industry, based on a survey of over 400 financial institutions.

Key Takeaways

We asked over 400 executives how they're using digital signage and what they have planned for the next year. These were the key takeaways.

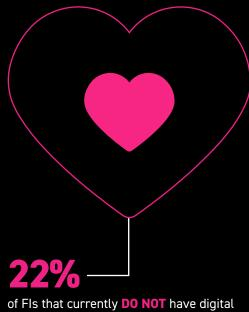
Financial institutions 'can't help falling in love' with Digital Signage.



+20%

82%

of financial institutions have digital signage in their branches. And it's not just one or two branches...



of FIs that currently **DO NOT** have digital signage in their branches have plans to add it this year.



71% have digital signage in more than 1/2 of their branches.




55% of financial institutions have digital signage in more than **3/4** of their branches.



Key Takeaways

The majority of both banks and credit unions across all asset sizes agree...

It's time we start to think outside the branch.



65%

use digital signage outside of their branches, like exterior signage and drive-thrus.

Exterior Digital Signage was ranked as the second most important type of signage when compared to all other types of digital displays (out of 6 types).



FIs that currently do not have exterior signage **PLAN TO ADD** it to the outside of their branches this year.

Key Takeaways

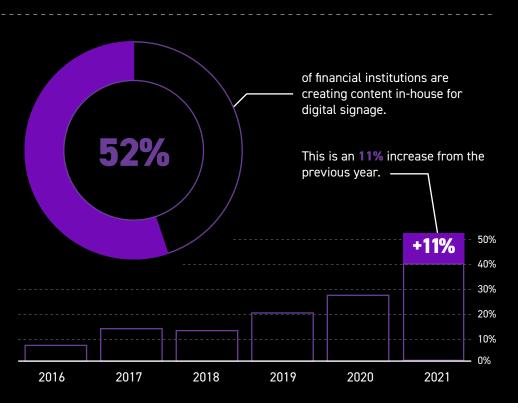
Marketing departments wear their stretchy pants to work every day because they have more than their fill of content creation.

The content machine is always running.

| M T W T F |
|-----------|
|-----------|

The most challenging aspect of a digital signage program is updating and creating content. The average team spends 20% of their week managing digital signage.



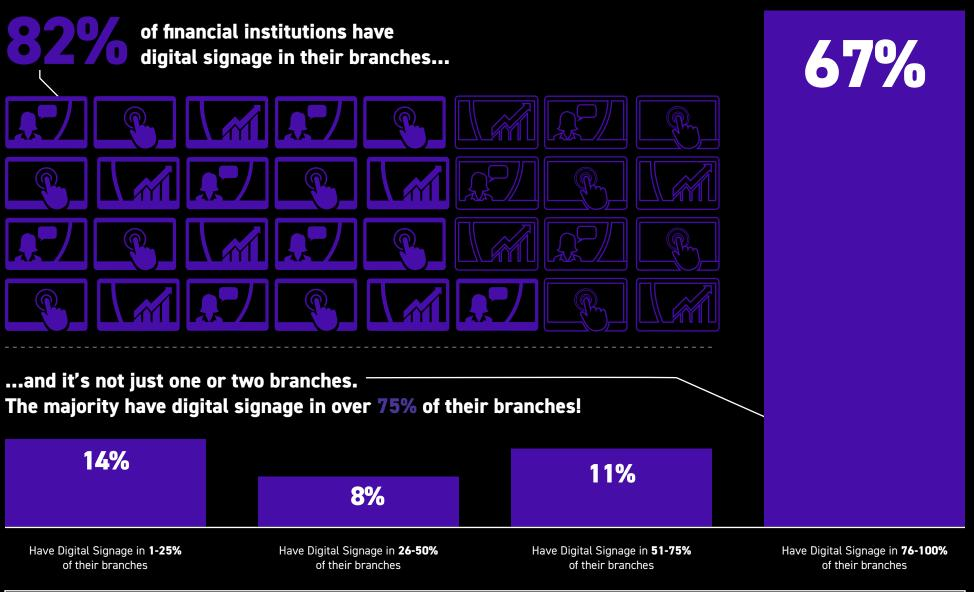


Ш Ш ППП ШП Ш $\Pi \Pi$ Ш ШП Ш ШП Ш Ш Ш ШП Ш $\overline{\mathbf{m}}$ Ш Ш IIII Ш Ш Ш Ш ШП ШП Ш Ш Ш Ш Ш ШП ПП Ш Ш Ш Ш Ш Ш Ш Ш Ш Ш Ш Ш Ш Ш Ш Ш Ш ШП Ш ПП Ш ШП ШП Ш Industry Penetration

BRANCHES

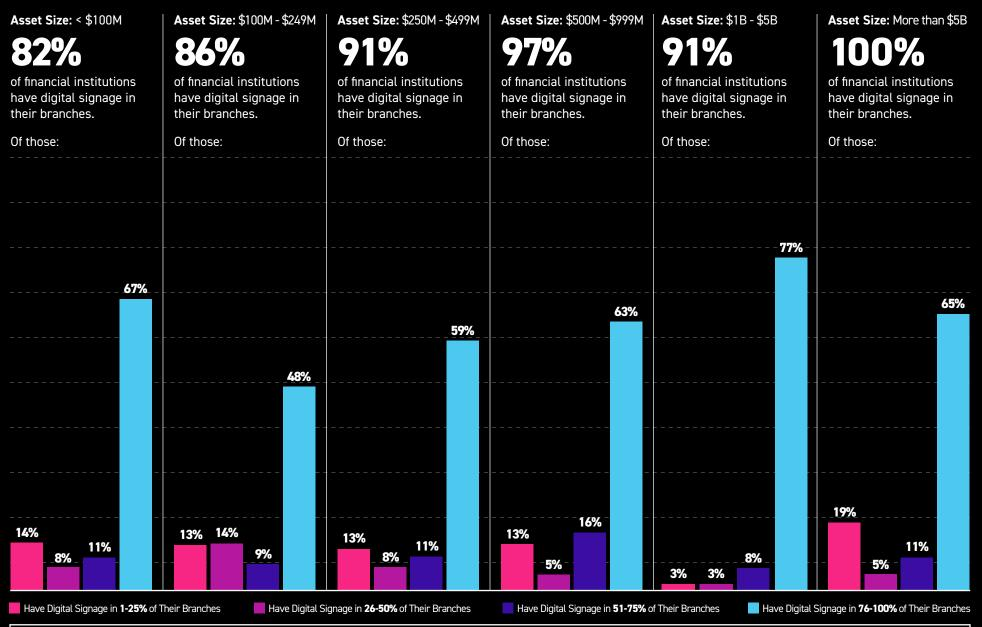
Digital signage has made its mark on the banking industry.

Digital signage has become a staple piece of the retail branch, and the data proves it.



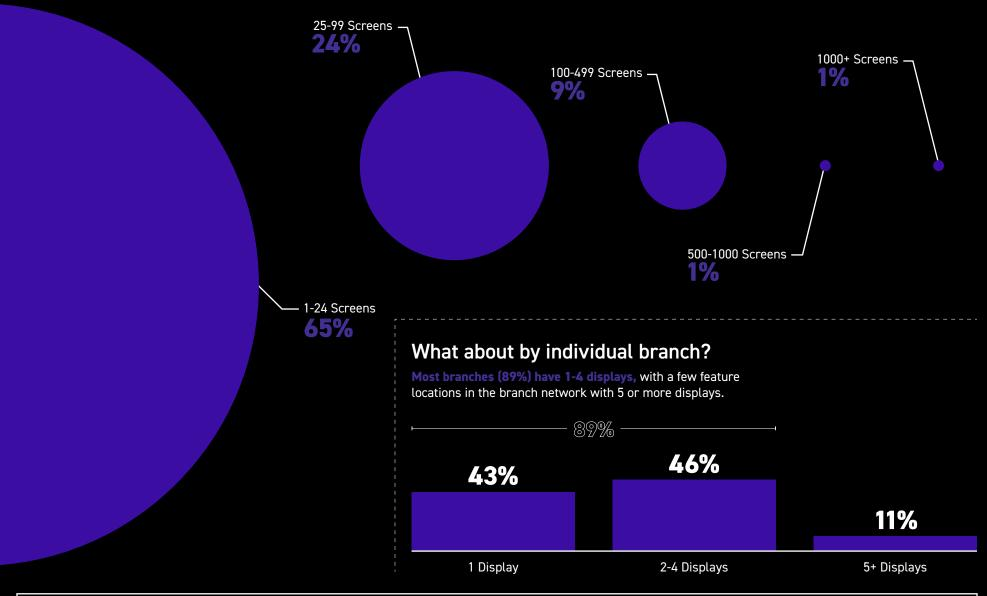
Let's break that down by asset size...

It's easier to put yourself in someone else's shoes if you have a similar size. A break down by asset size should help with that.



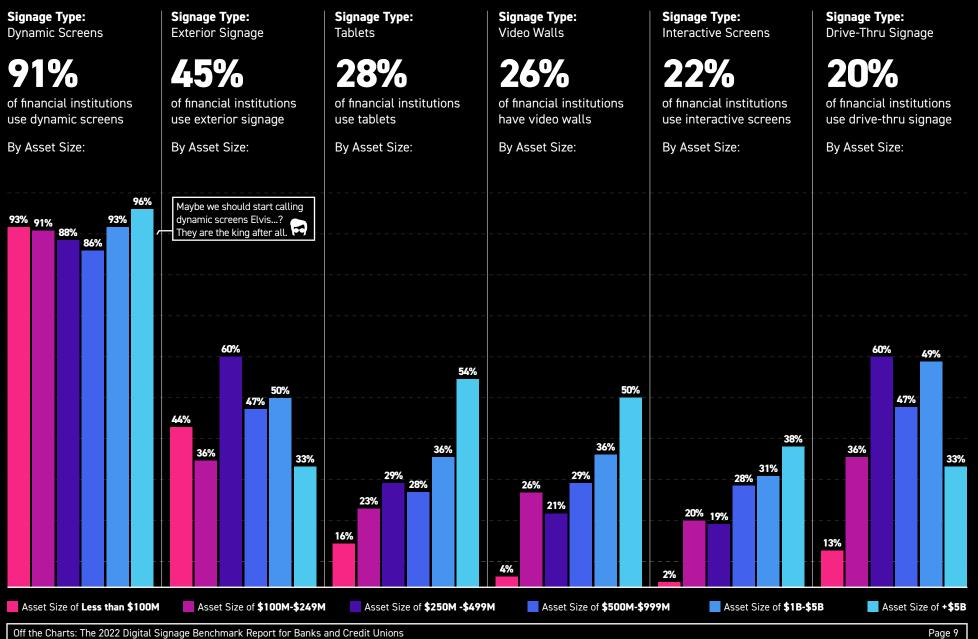
Just how many screens is that across the branch network?

Even for institutions with larger asset sizes, the vast majority (89%) of networks have less than 100 screens throughout the network.



What types of signage are topping the charts?

Not only are most financial institutions using visual communications, but they are using a variety of different types, too.

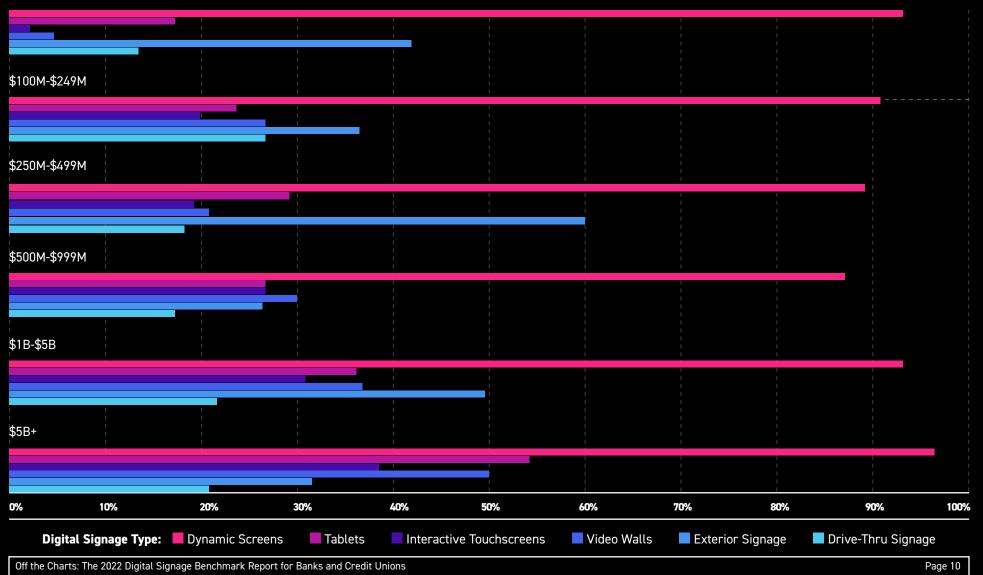


The larger the institution, the more variety of signage.

The bigger the asset size of the institution, the more likely they were to invest in a more robust fleet of digital signage solutions.

What screen types are most popular in their suite?

Less than \$100M



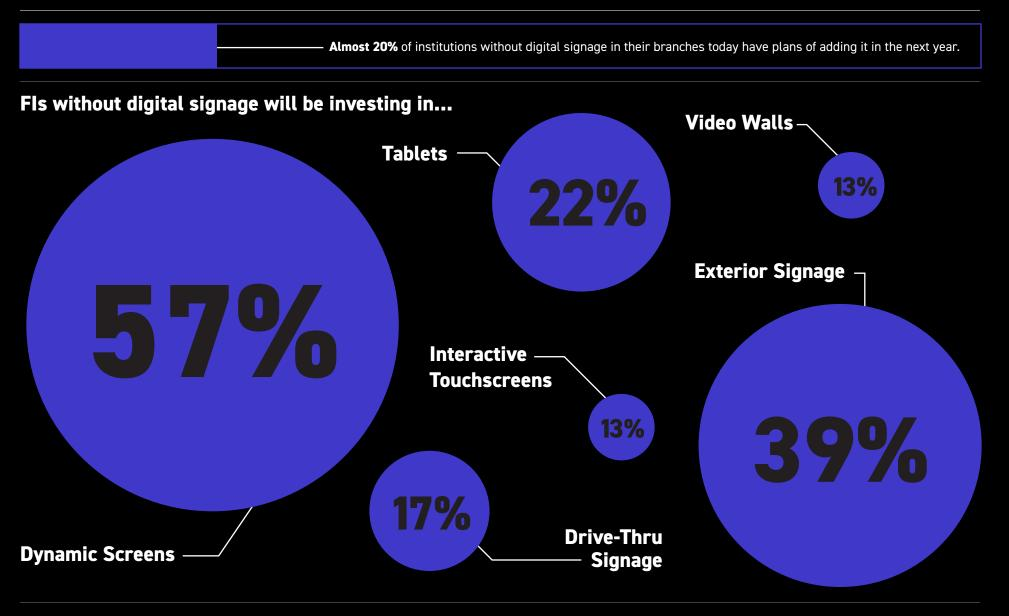
How long have banks and credit unions been using digital signage?

Regardless of asset size, many institutions are not new to digital signage solutions, with almost 50% having the technology in their screens for more than 5 years.



Those who don't have digital signage yet are slowly but surely catching up.

As of today, only 18% of financial institutions are not currently using digital signage in their branches. If you're one of these, we recommend you kick this initiative into high gear (so you don't get left behind!).

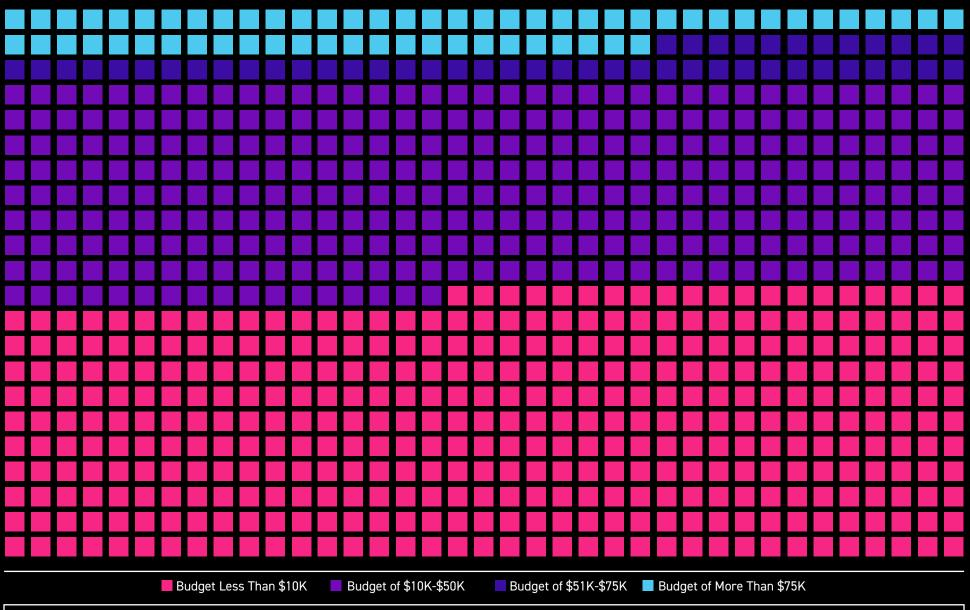


\$ \$ T S \$ \$ \$ S S \$ S \$ \$ S \$ \$ \$ \$ S S \$ \$ S S S \$ S

In-Branch Digital Signage

Those who do have digital signage are maintaining their investment.

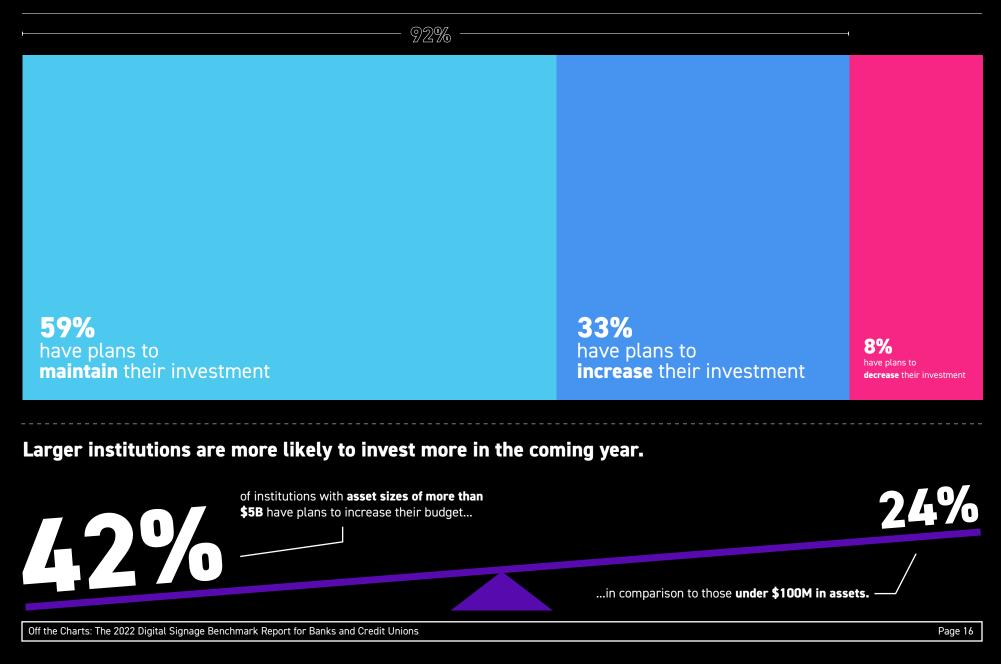
What are institutions willing to pay for digital signage? They say no good things come for free. Those people are mostly right. But it doesn't mean good things have to be expensive. Take digital signage, for example.



And it should be no surprise that the larger the institution, the larger the budget.

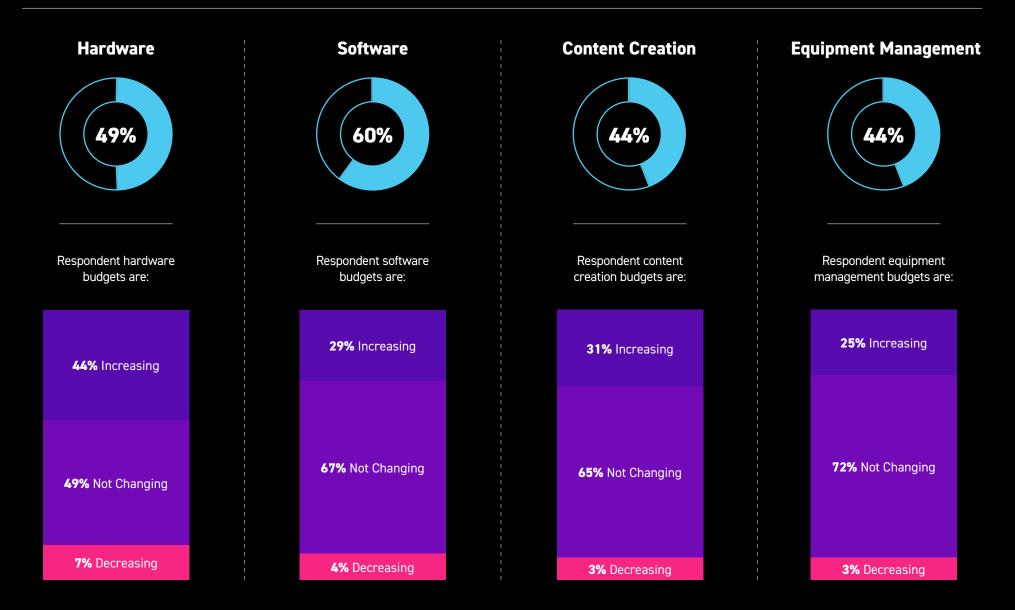
| Incention Scrict Scrict Scrict Scrict Scrict Scrict Scrict Scrict Scrict Scrict Scrict Scrict Ices than 510K Scrict Ices than 510K Scrict Ices than 510K Scrict Ices than 510K Scrict Scrict Script | 20% | 30% | 40% | 50% | 60% | 70% | 80% | 90% | 100% | |
|---|-----------------|------------|-----------|------------|-------------|-----------|---------------|-----|------|----------------------------|
| 550.4 73K 149 450 K 149 450 K 150 450 K | | | | | | Ţ | ss than \$10k | ×_ | | |
| JSK k575k k575k k575k k575k k575k for t575k for for for for for for for for | \$10K-\$50K | | | | | | | | | t Size: than \$ |
| In the stand stock | \$51K-\$75K | | | | | | | | | 5100M |
| lees than \$10k kY75k kY75k kY75k kY75k c less than \$10k for for for for for for for for for for | \$75K+ | | | | | | | | | |
| ktyrsk ktyrsk ktyrsk jok-ssok sjok-ssok sjok-ssok sjok-ssok sjok-ssok stok-ssok stok-ssok stok-ssok stok-ssok stok-ssok stok-ssok | | | | | Less tl | han \$10K | | | | |
| k-\$75K Less than \$10k \$10k-\$50k 75k Less than \$10k Less than \$10k Less than \$10k \$10k-\$50k \$10k-\$50k \$10k-\$50k \$10k-\$50k \$10k-\$50k \$10k-\$50k \$10k-\$50k \$10k-\$50k \$10k-\$50k \$10k-\$50k \$10k-\$50k | \$10K-\$50K | | | | | | | | | Size: M - \$24 |
| t- Less than \$10K \$10K-\$50K \$10K-\$50K \$10K-\$50K \$10K-\$50K \$1K-\$75K \$10K-\$50K \$51K-\$75K \$51K-\$75K \$51K-\$75K \$51K-\$75K \$51K-\$75K \$51K-\$75K \$51K-\$75K \$51K-\$75K | \$51K-\$75K | | | | | | | | | 9M |
| Less than \$10K \$10K-\$50K \$10K-\$50K \$10K-\$50K \$10K-\$50K \$10K-\$50K \$1K-\$75K \$1K-\$75K \$1K-\$75K \$1K-\$75K \$1K-\$75K \$1K-\$75K \$10K-\$50K \$10K-\$50K \$51K-\$75K \$51K-\$75K | \$75K+ | | | | | | | | | |
| 75K 75K Less than \$10K 51K-\$75K \$10K-\$50K | | | Less | than \$10K | | | | | | |
| 75K \$10K-\$50K Less than \$10K \$10K\$50K 51K-\$75K \$10K\$50K \$51K\$75K \$10K\$50K \$51K\$75K \$10K\$50K \$51K\$75K \$10K\$50K \$51K\$75K \$10K\$50K \$51K\$75K \$10K\$50K | | | | | | | | | | et Si : 0M - |
| 75K Less than \$10K 11K-\$75K 11K-\$75K \$10K-\$50K \$51K-\$75K \$51K-\$75K \$10K-\$50K \$51K-\$75K \$51K-\$75K \$51K-\$75K \$51K-\$75K | | | \$1 | 0K-\$50K | | | | | | |
| Less than \$10K it.{573K it.{573K it.{573K less than \$10K \$10K \$50K \$10K \$50K \$10K \$50K \$10K \$50K \$10K \$50K \$10K \$50K \$10K \$50K \$10K \$50K | \$51K-\$75K | | | | | | | | | 9M |
| Less than \$10k \$10k-\$50k an \$10k \$10k-\$50k \$10k-\$50k \$10k-\$50k | \$75K+ | | | | | | | | | |
| \$10K-\$50K an \$10K \$10K-\$50K \$10K-\$50K \$10K-\$50K | | Less t | han \$10K | | | | | | | |
| an \$10K \$10K-\$50K \$10K-\$50K \$10K-\$50K | | | \$10 | K-\$50K | | | | | | t Size: M - \$99 |
| ian \$10K \$10K-\$50K \$10K-\$50K \$10K-\$50K | \$51K-\$75K | | | | | | | | | |
| an \$10K \$10K-\$50K \$10K-\$50K \$10K-\$50K | \$75K+ | | | | | | | | | |
| \$10K-\$50K \$10K-\$50K | Less t | han \$10K | | | | | | | | Asset \$1B - |
| | | | | | \$10K-\$50H | | | | | |
| | \$51K-\$75 | X - | | | | | | | | |
| | \$75K+ | | | | | | | | | |
| | Less than \$10K | | | | | | | | | |
| \$51K-\$75K | | _ | \$10K-\$5 | SOK | | | | | | t Size: than \$ |
| | \$51K-\$75 | Ϋ́ | | | | | | | | 5B |
| \$75K+ | | \$75K+ | | | | | | | | |

A majority of institutions (92%) plan to maintain or increase their investment in digital signage solutions.



Where are banks and credit unions spending their digital signage budget?

Where did we see the biggest spend change from the previous year?

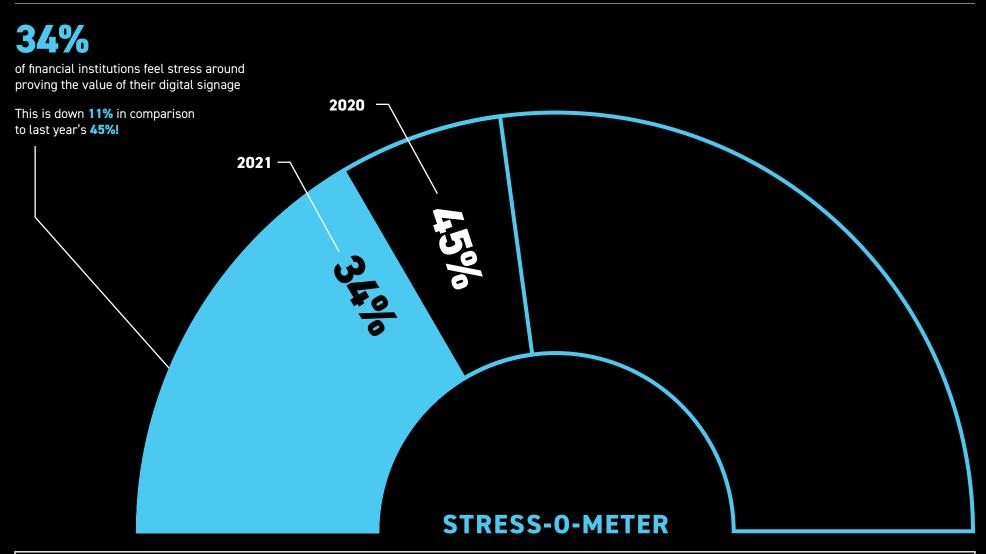


Measuring the Return On



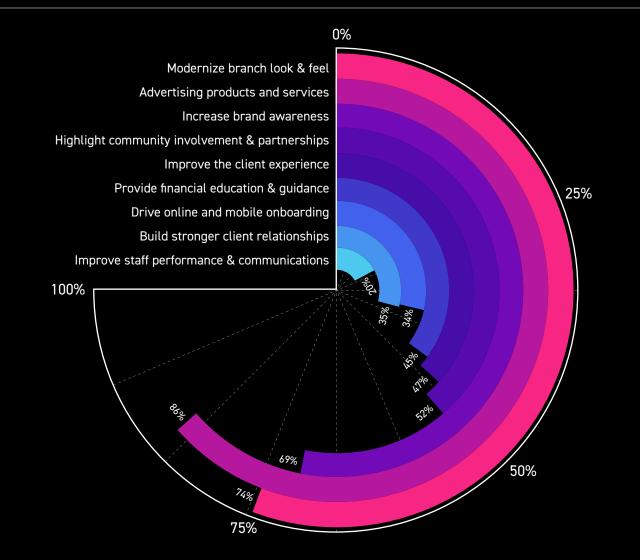
Measuring ROI is becoming easier every year, but we're still not quite there!

Perhaps the biggest objective of marketing departments in financial institutions over the previous years is proving the value of their investment. Good news? The data says measuring the success of signage is becoming easier.



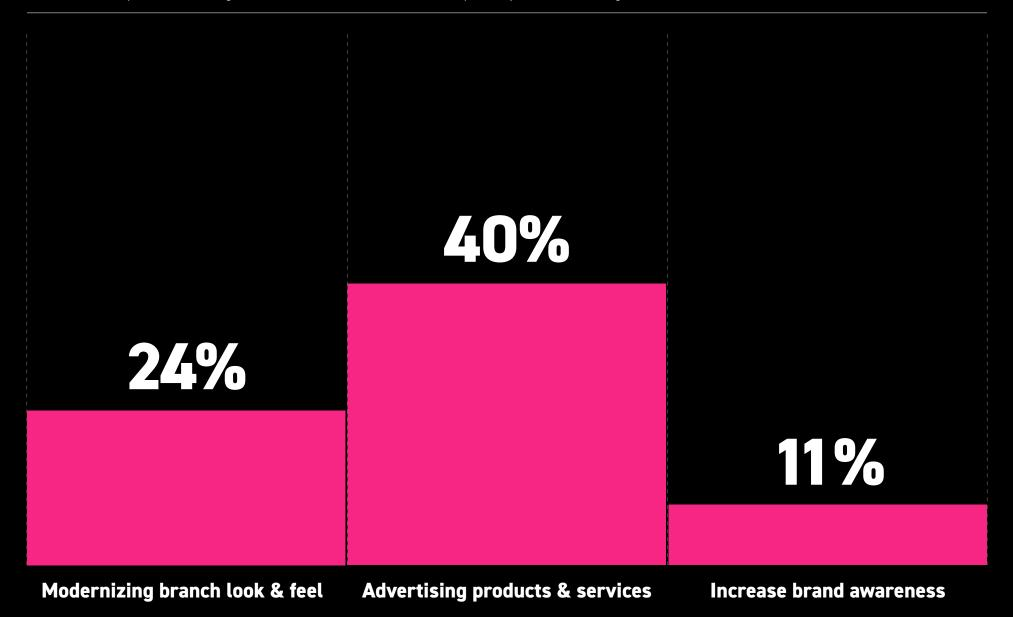
Why are financial institutions investing in digital signage for their branches?

There are a lot of different reasons a bank or credit union would use digital signage in their branches, but these are the most popular.



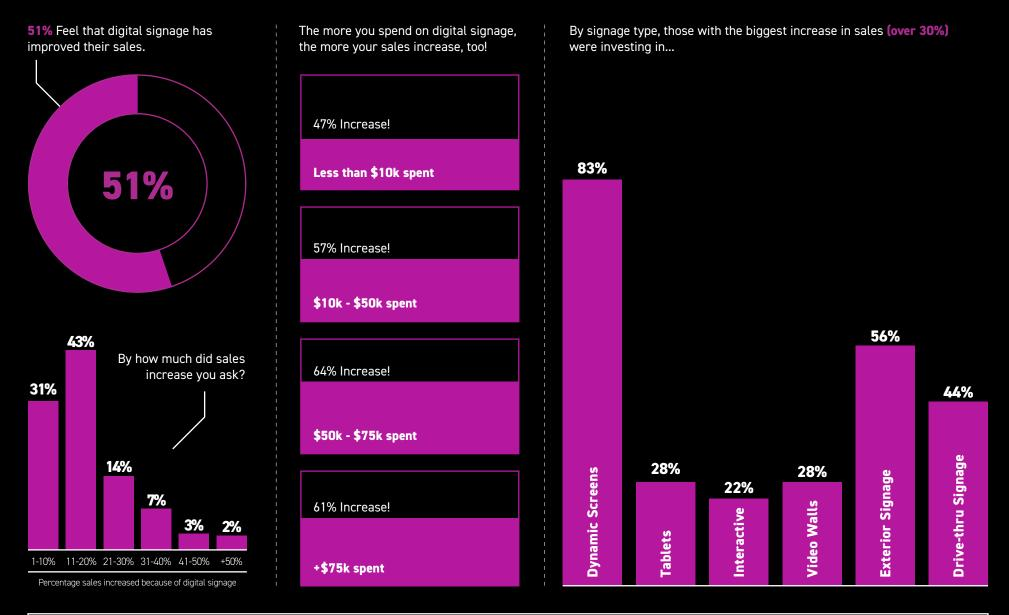
And it appears that the investment is paying off.


When asked which of the objectives an institution has seen the most success with, advertising products and services came in first place by a pretty significant margin of 16% above the second place, modernizing the branch feel, and 29% above the third-place objective of increasing brand awareness.



Perhaps the biggest success of them all: an increase in sales!

When it comes to measuring ROI, perhaps the biggest at indicator of success is an increase in sales.






From Screen Placement to Content Creation

Content creation is at the top of mind for marketing departments.

In previous years the focus has been on screen type and placement. This year, marketing and retail departments are less focused on their hardware and more on the content they are displaying.

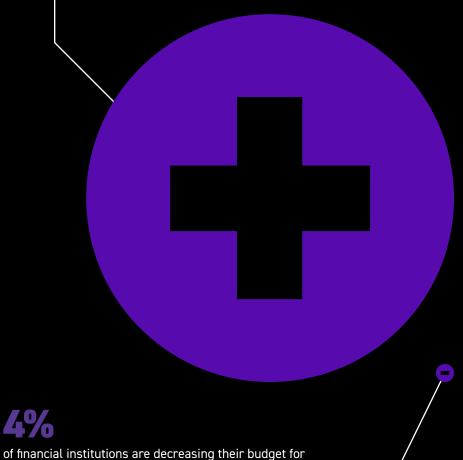
73%

of marketing departments feel stress when thinking about creating and updating content for their digital signage solutions.



96%

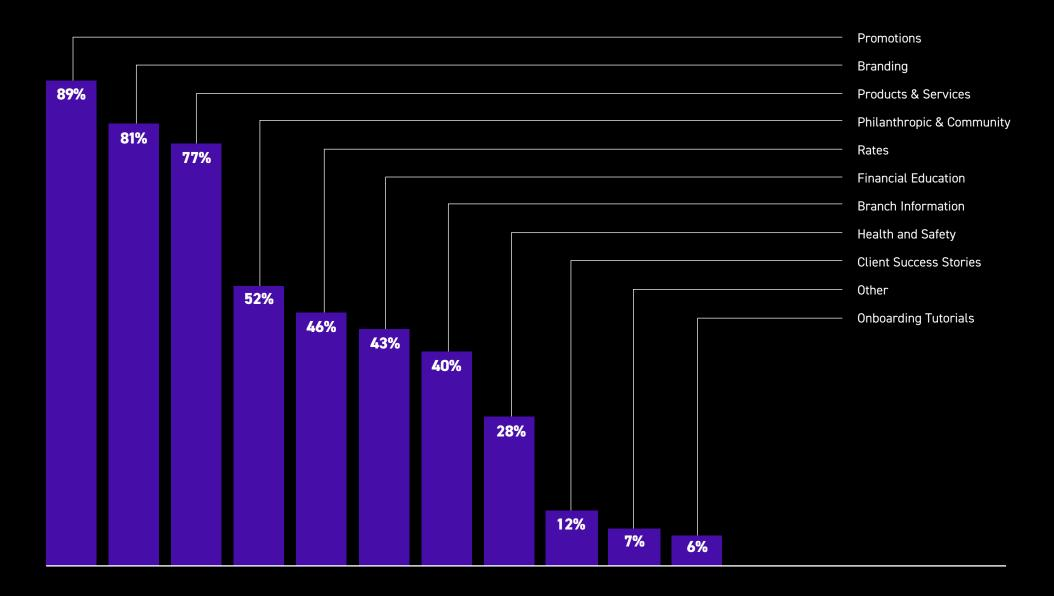
of financial institutions are maintaining or increasing their budget for content creation and management.




content creation and management.

A screen is only as powerful as the content it displays.

What types of content do financial institutions display on their signage in the branch?



Speaking of content... were those with the biggest increase in sales (30%+) displaying?



Content creation can be a lot of work for the average marketing team.

42%

of financial institutions feel they need more education on content creation for digital signage.

of financial institutions are creating content in-house for digital signage




The perfect formula for efficient content creation seems to be a combination of in-house and agency support.

In-House only: 8 hours per week In-House & Agency: 5 hours per week Off the Charts: The 2022 Digital Signage Benchmark Report for Banks and Credit Unions


of institutions rely on a marketing agency to help with

their digital signage content strategy and creation.



A powerful differentiator.

Let's shift from digital signage in the branch to corporate communications and digital signage in the headquarters. While not quite as common as in-branch signage, corporate communications is going digital too!



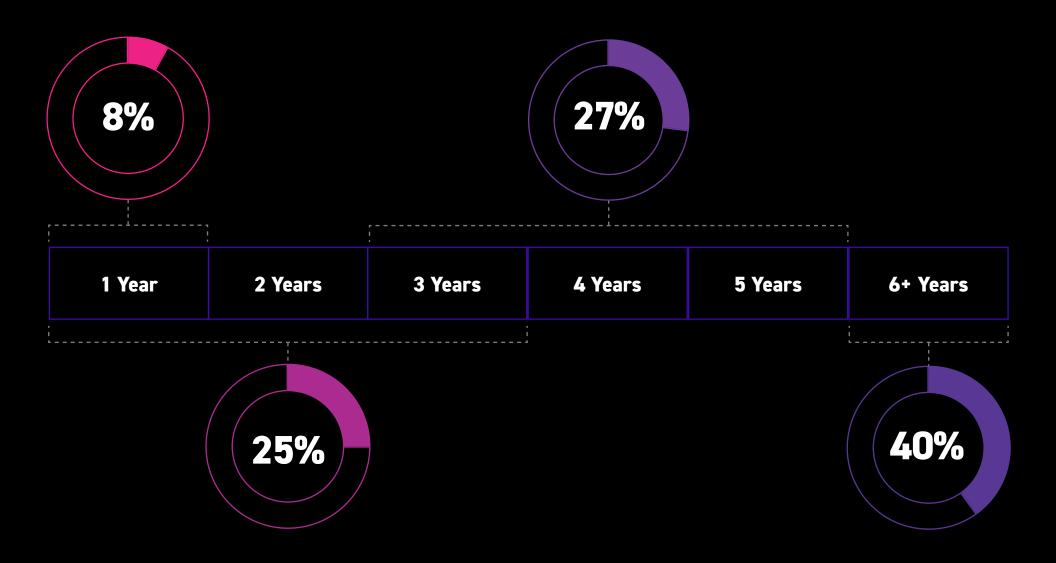
Let's break that down by asset size...

Percentage of financial institutions that have digital signage in their headquarters.

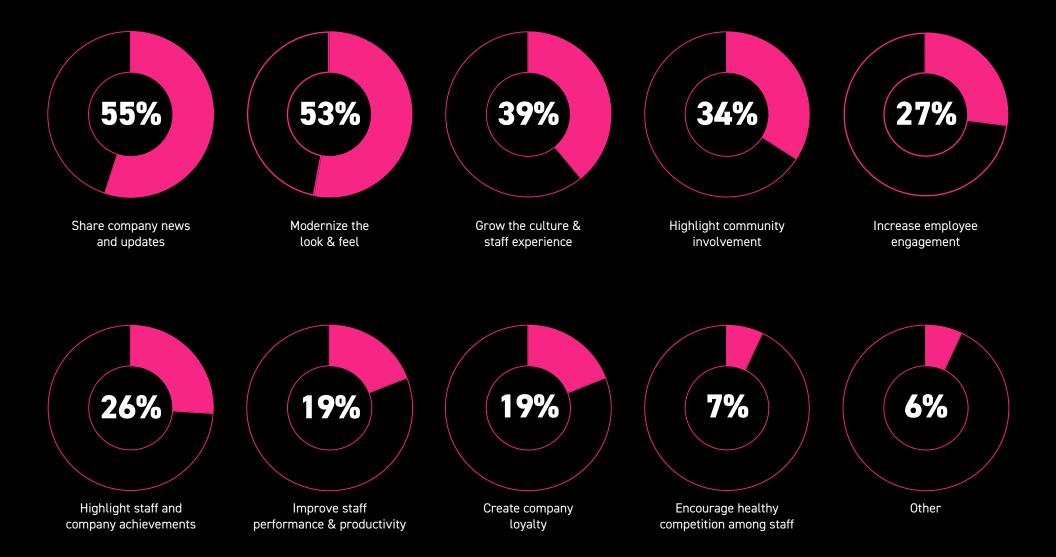
| Asset Size: Less than \$100M | Asset Size: \$100M - \$249M | Asset Size: \$250M - \$499M | Asset Size: \$500M - \$999M | Asset Size: \$1B - \$5B | Asset Size: More than \$5B |
|--|---------------------------------------|---------------------------------------|---------------------------------------|-----------------------------------|-------------------------------|
| 100% | | | | | |
| 90% | | | | | • |
| 80% | | | | | |
| 70% | | | | | |
| | | | | | |
| 60% | | | | | |
| 50% | | | | | |
| 40% | | | | | |
| 30% | | | | | |
| | | | | | |
| | | | | | |
| | | | | | |

How long have banks and credit unions been using digital signage in their HQ?

Just a little newer to the block than digital signage in branches, financial institution employees are starting to become more familiar with digital signage in their workspace.

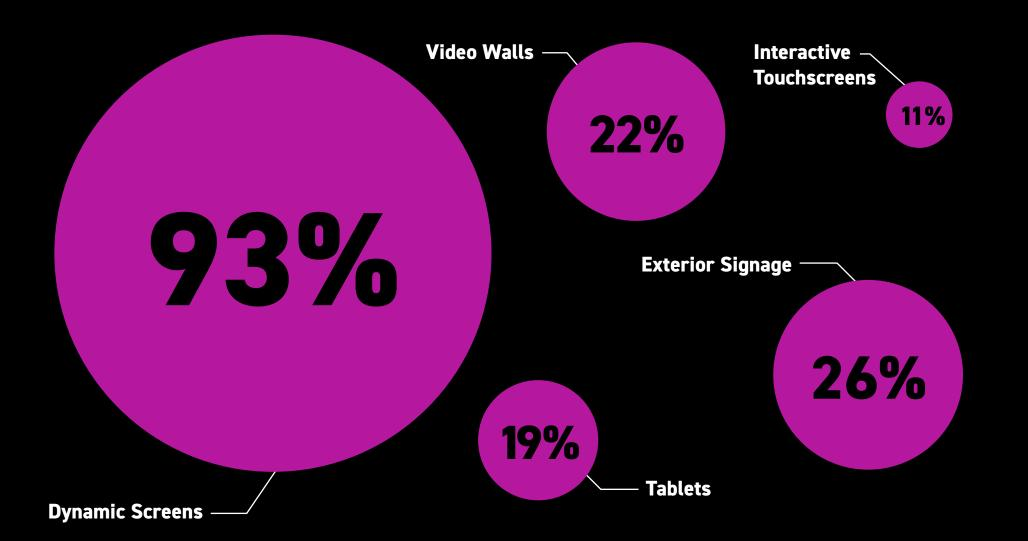


Why are financial institutions investing in digital signage for their HQ?



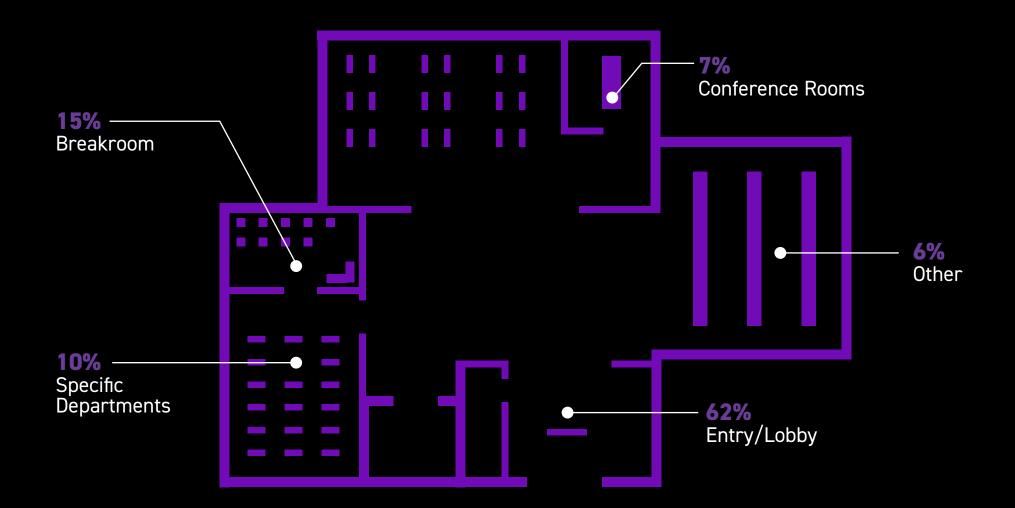
Common displays found in a headquarters.

As of today, only 18% of financial institutions are not currently using digital signage in their branches. If you're one of these, we recommend you kick this initiative into high gear (because others are).



Where are these displays gaining the most attention?

When placing signage in your headquarters it is a good idea to be strategic with where you place your signage. Most often, screens are placed in lobbies and entryways, as this has guarantees traffic and creates a great impact when welcoming staff and visitors.

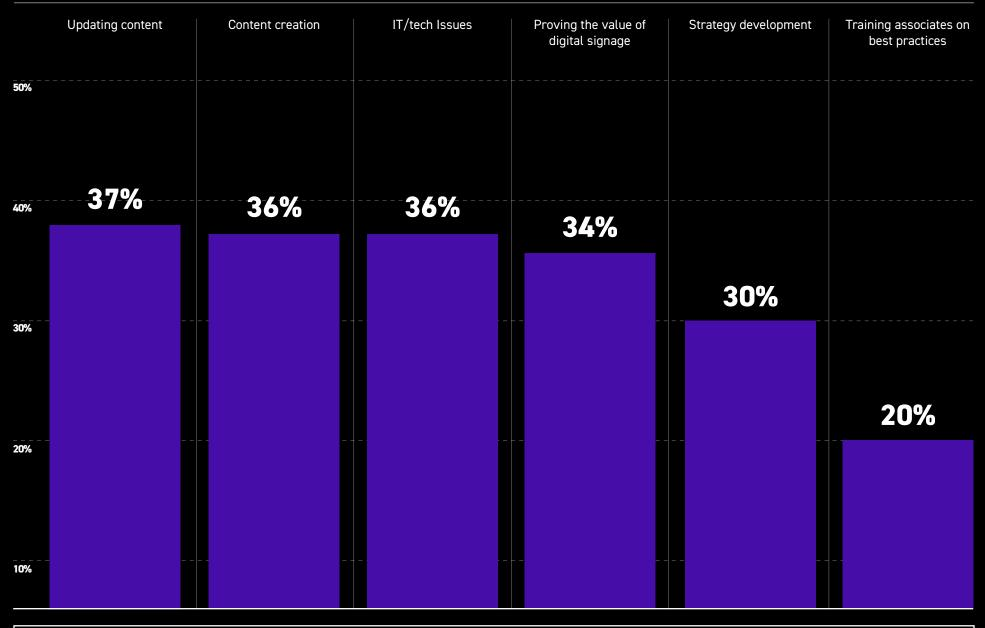


Making the Most of **YOUR SIGNAGE**



No matter how good the results, digital signage programs can be stressful!

If you don't understand the barriers of digital signage, you can't overcome them.



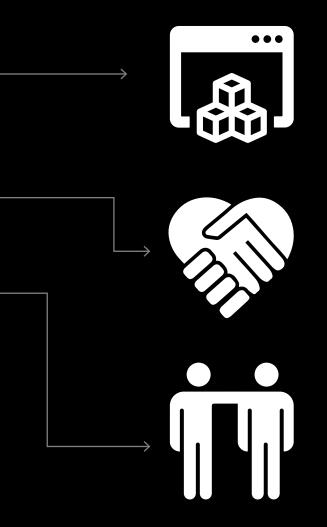
A few best practices:

As a Digital Signage Agency, we can't just sit by and not provide some best practices for solving these challenges!

Invest in a quality Content Management System (CMS) Cloud-based content management systems allow a team to easily manage content across thousands of screens and endpoints, all in one scalable interface. These types of platforms even allow users to preview content, schedule content in the future, and have roles so multiple users can contribute. It sure beats the older method of a USB stick plugged into a TV in each individual branch. And while we have our preferred software, we have experience working with many on the market and can assist with picking the right tools for your needs.

Find the right partner Find a partner that is not only an expert at marketing, but also digital signage solutions. This way all of your needs (from hardware purchase and install, to strategy and content creation, to creative services and technical support) can be handled with a single phone call or email. *We may be biased, but our full-service team is pretty great—should you be looking for a partner!*

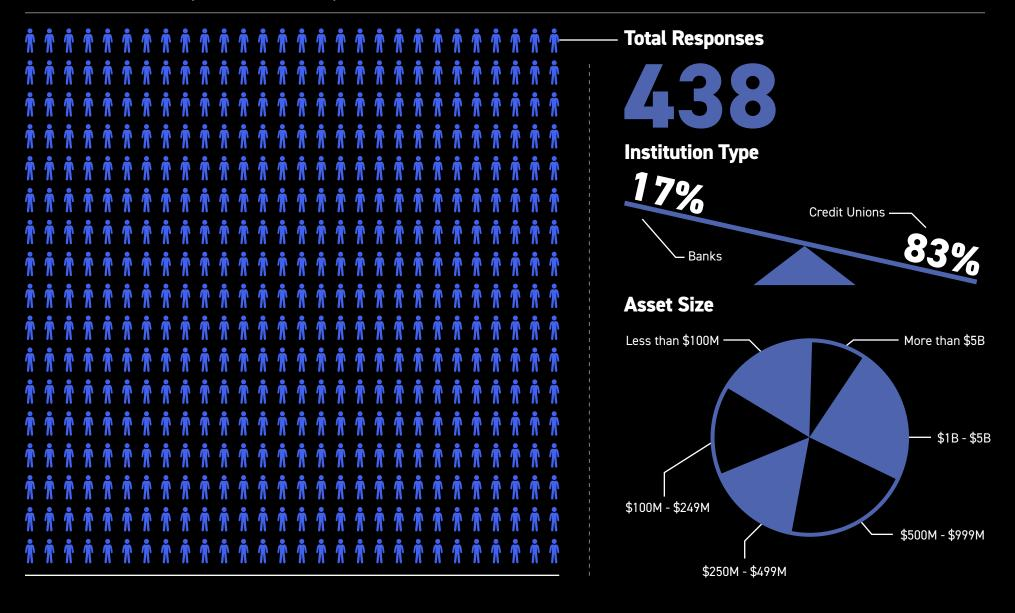
Simplify it for your staff Create quick training videos, intranet quizzes, or even engage in some hands-on role play to get your associates comfortable with engaging with and speaking to your different products, services, and marketing campaigns using your digital signage solutions. We have our own program known as QuickStart with you can sign-up for too, if you're looking for a shortcut that will generate just as good results.



Ň Ň **Off the Charts** SURVEY METHODOLOGY

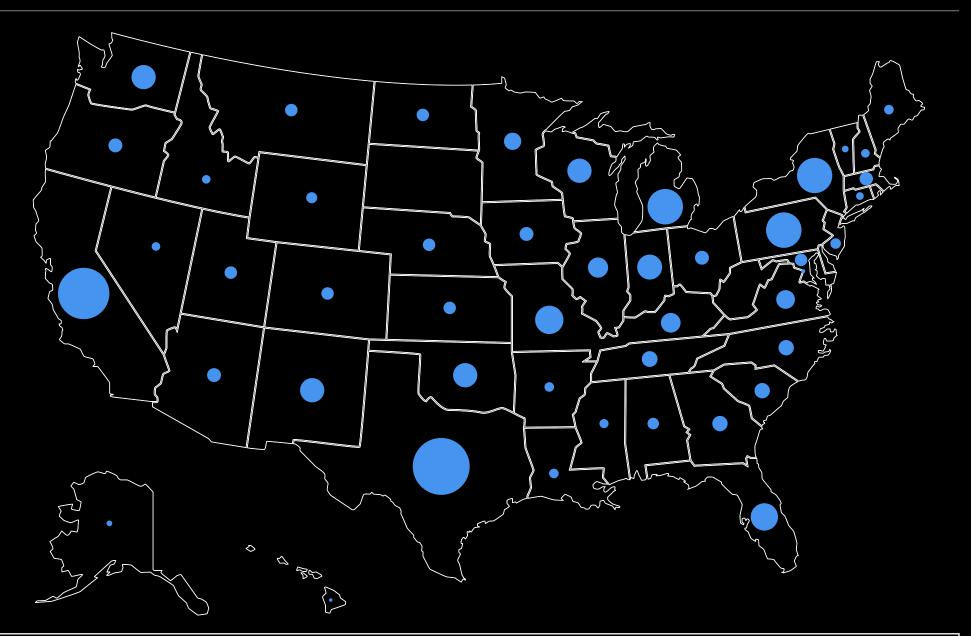
Survey methodology

Here is the run down of exactly who filled out our survey.



Location of institution's HQ

Institutions from all over the country took this survey.





Through our annual survey results, it becomes clearer every year that Digital Signage will continue to play a role in the branch of the future, in corporate offices, and beyond. And not only will it stick around, but it will continue to provide more reasons to be leveraged as institutions become more creative each year with how they use it.

So, the question is not necessarily the role digital signage plays in the financial industry anymore, but instead the role each institution wants digital signage to play in their branches and headquarters.

Whether you're just now thinking about a digital signage strategy or are looking to refine and expand your current digital signage strategy, our Digital Signage Agency is here to offer the expertise needed to make your project a success.

Call (855) ASK.DBSI or drop us a line at info@dbsi-inc.com